



Shadowspec Umbrella Catalogue



SHADOWSPEC UMBRELLAS

Outdoor umbrellas maximise outdoor spaces. Perfect for entertaining, umbrellas create comfort, shade and relaxation. Bring people together with an outdoor umbrella for your space. Shadowspec's outdoor umbrella range is iconic, refined and classy. Engineered to survive in commercial and residential installs. Discover a new outdoor lifestyle with umbrellas.

Shadowspec Unity™ — Multi-canopy Cantilever Umbrella					
Shadowspec Serenity ^{m} – Single Canopy Cantilever Umbrella	7				
Shadowspec Retreat™ — Wall Mounted Umbrella	9				
SU2 – Cafe & Resort Umbrella	10				
SU4 — Tilting Offset Umbrella	12				
SU10 — Commercial Centre Pole Umbrella	13				



SHADOWSPEC UNITY™ DUO

MULTI-CANOPY CANTILEVER UMBRELLA

Be inspired by this brilliant, modern shade umbrella. Expand your outdoor experience with the Shadowspec Unity[™] Duo Cantilever Umbrella. Industry leading umbrellas with patented designs that create a seamless, stylish and functional aesthetic with marine grade durability.

The modular duo configuration is easy to use, refined and proves substantial shade with 18m2 of luxury shade coverage



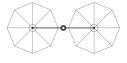
SIZE & CONFIGURATION

Square Duo 5.0m | 16' or 6.0m | 20'





Octagon Duo 7.0m | 22' or 8.0m | 26'



STOCK CANOPY COLOURS




SPECIAL-ORDER CANOPY COLOURS



FRAME COLOURS





SHADOWSPEC UNITY[™] TRIO

MULTI-CANOPY CANTILEVER UMBRELLA

Cut no corners with the Shadowspec Unity[™] Trio. Modular outdoor shade that fits your space. Every space is different and has its own requirements. Mount three canopies on your mast to create unrivalled shade.

The modular trio configuration is Hand-built in New Zealand and provides remarkable cantilever shade.





CANOPY COLOURS



SPECIAL-ORDER CANOPY COLOURS



FRAME COLOURS



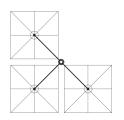



SQUARE TRIO



SIZE & CONFIGURATION

Square Trio 5.0m | 16' or 6.0m | 20'





SHADOWSPEC UNITY[™] QUATTRO

MULTI-CANOPY CANTILEVER UMBRELLA

Innovative and modular, the Shadowspec Unity[™] Quattro consists of four canopy frames that are independent of one another. Crafted with marine-grade aluminium and stainless steel. Every component has been designed and engineered to survive in the wild.

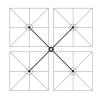
Shadowspec's flagship model is easy to open and close with gas-assisted lift offers up to 36m2 and is backed with best-in-class warranties.

SQUARE QUATTRO



SIZE & CONFIGURATION

Square Quattro 5.0m | 16' or 6.0m | 20'



STOCK CANOPY COLOURS



SPECIAL-ORDER CANOPY COLOURS



FRAME COLOURS










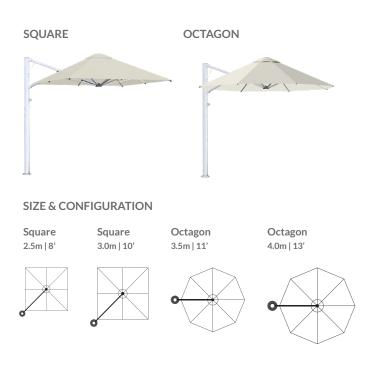




SHADOWSPEC SERENITY

SINGLE CANOPY CANTILEVER UMBRELLA

Elegant, innovative and resilient, the Shadowspec Serenity[™] offers precision engineered ambience. Crafted with a combination of marinegrade aluminium and 316 stainless steel. This flagship model is easy to open and close with gas assisted lift, offers sizes up to 4.0m and is backed with best-in-class warranties.



STOCK CANOPY COLOURS

Frame

Warranty*

Fabric

Warranty*



SPECIAL-ORDER CANOPY COLOURS



FRAME COLOURS











SHADOWSPEC RETREAT

WALL MOUNTED UMBRELLA

The Shadowspec Retreat[™] offers clever shade for compact spaces. It tilts, rotates and extends to follow the sun, all day long. Manufactured from strong aluminium, 316 stainless steel and other non-corrosive, marine-grade materials. Designed for spaces where ground mounted or free-standing bases aren't suitable, the wall mounted Shadowspec Retreat is perfect for balconies and small patios.





Fabric Warranty^{*}

HEXAGON



SIZE & CONFIGURATION

Hexagon 2.7m | 9'








FRAME COLOUR











SU2 CAFE & RESORT UMBRELLA

CENTRE POLE UMBRELLA

Individual, stylish shade. The SU2 Cafe & Resort Umbrella is our take on the classic market umbrella. Discover outstanding protection from the sun and the rain, while adding style, class and extra functionality to your outdoor space. Popular with cafes, bars and restaurants. The SU2 is easy to use and built to last in commercial settings. Take your space to the next level, available in multiple shapes, sizes and colours to suit your location.

SQUARE

OCTAGON





SIZE & CONFIGURATION

Square 2.0m | 6.7" Square 3.0m | 9'10" Octagon 2.7m | 8'10"



Octagon







Fabric Warranty*

STOCK CANOPY COLOURS *Special Order Colours available on request

EGG SHELL	BOULDER	BLACK	RICH RED	LEMON	COBALT
WHITE	GREY	WIDOW		YELLOW	BLUE

FRAME COLOUR





SU4 TILTING OFFSET UMBRELLA

TILTING UMBRELLA

Refined, functional shade to create stunning spaces. The SU4 Tilting Offset Umbrella is an essential, adaptable cantilever umbrella. Create clean lines of sight with an offset mast and a clever combination of tilting and rotating. Discover the luxury of all-day shade as the sun moves across the sky. A collection of natural colours will blend into your space to create a comfortable patio.









SIZE & CONFIGURATION

Square 3.0m | 9'10"





STOCK CANOPY COLOURS *Special Order Colours available on request



FRAME COLOUR





SU10 COMMERCIAL CENTRE POLE UMBRELLA

COMMERCIAL CENTRE POLE UMBRELLA

Heavy-duty design, large sizes and wind resistance. The SU10 Commercial Centre Pole Umbrella works hard in a range of settings; hotels, alfresco dining or country clubs. Enjoy easy deployment of the SU10 over existing furniture with the telescopic mast. Explore efficiency with a practical statement-maker, marine-grade componentry and quality fabrics bring you the perfect commercial umbrella for high patronage spaces.

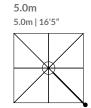
SQUARE



SIZE & CONFIGURATION

4.0m 4.0m | 13'1"





STOCK CANOPY COLOURS

Frame

Warranty^{*}





SPECIAL-ORDER CANOPY COLOURS



FRAME COLOUR



*Other Special Order Colours available on request

Fabric

Warranty*



Contact our in-house shade and outdoor specialists for more information and advice.



WWW.VENLUREE.CO.NZ

0800 836 587

SALES@VENLUREE.CO.NZ

Head Office : 82 Kerwyn Avenue, East Tamaki, Auckland 2013